Data Sheet



C-600H-45 Duratemp® Thermometer

FEATURES

- Extreme resistance to shock and vibration
- Exclusive movementless design eliminates wear and increases product life
- No head or elevation error due to bulb placement
- Maxivision® dial for precise readings (minimize parallax reading errors)
- Hermetically sealed
- Gas-operated molecular sieve

TYPICAL USES

- Offshore oil rigs
- Chemical and petrochemical plants
- Water and wastewater temperature control
- Pulp and paper
- Refineries
- Power
- General industrial
- Equipment skids
- HVAC
- Pharmaceutical/biotech
- Food and beverage



SPECIFICATIONS	
Accuracy:	±1% of span
Size:	4½"
Range:	-320°F/200°F to 400°F/1200°F (-200°C/100°C to 200°C/650°C)
Over Range:	125% of span
Mounting & Connection:	Surface/Lower
Bulb Size:	3" Long x %" 0.D.
Bulb Style:	12" Bendable extension with ½ NPT union connection Plain bulb with rigid extension no union Plain bulb with rigid extension ½ NPT union on armor 18" Bendable extension with ½ NPT union connection 24" Bendable extension with ½ NPT union connection
Line Length:	5ft to 80ft in standard increments
Dial:	Maxivision® anti-parallax dial, black markings on a white dial
Head/Elevation Error:	None
Pointer:	Black, aluminum

KEY BENEFITS

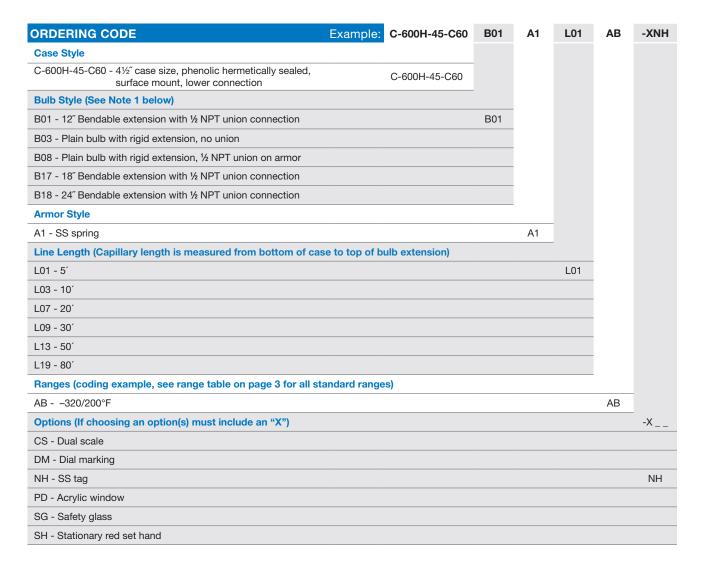
- Phenolic case
- Threaded ring for easy glass replacement or pointer adjustment
- Extremely versatile for use on many applications where dust or moisture is present
- 5 year limited warranty

THERMAL SYSTEM								
Bulb/Bendable ext. Material	Armor Material	Capillary Material	Connection Material					
316 SS	AISI 302 Spring Armor	316 SS	303 SS					
NON-WETTED COMPONENTS								
Window	Case	Ring	Back Cover					
Glass, Safety glass, Acrylic	Phenolic	Polycarbonate threaded ring	Polycarbonate					
TEMPERATURE LIMITS								
Version	on Ambient							
Dry	-13°F (-25°C) to 160°F (71°C)							

Data Sheet



C-600H-45 Duratemp® Thermometer



NOTES

- 1. Minimum recommended insertion length ("u" dimension) in liquids is 4 inches and in gases is 6 inches for standard 3/8 × 3" bulb.
- 2. Thermowells must be used on any application where the bulb of the thermometer may be exposed to pressure, corrosive fluids, or velocity. Additionally, the use of a thermowell permits instrument interchangeability or recalibration without shutting down the process.



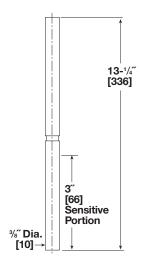
C-600H-45 Duratemp® Thermometer

SINGLE RANGES									
Range Code		Range Code							
AB	-320°F/200°F	AY	-200°C/100°C						
AE	-100°F/100°F	BL	-80°C/40°C						
AG	-40°F/180°F	BN	-40°C/80°C						
AK	20°F/240°F	BS	0°C/120°C						
AL	50°F/300°F	ВТ	10°C/150°C						
AN	50°F/550°F	BU	0°C/300°C						
AR	50°F/750°F	BW	0°C/400°C						
AT	400°F/1,200°F	BJ	200°C/650°C						

DUAL RANGES							
Range Code							
CE	0°C/120°C and 20°F/240°F						
CF	0°C/300°C and 50°F/550°F						
DR	10°C/150°C and 50°F/300°F						
DT	-40°C/80°C and -40°F/180°F						

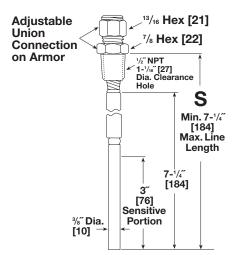
DIMENSIONS in [] are mm

For reference only, consult Ashcroft for specific dimensional drawings



Style B03

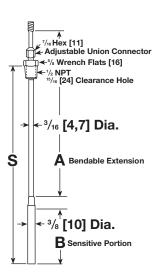
13" plain bulb for applications used in open tanks where pressures and velocities are negligible



Style B08

The compression fitting fastens anywhere along the armored line. This Bulb Style is well suited for insertion requirements in excess of 13½". The B08 style is not a pressure tight connection. A thermowell is recommended for this style and for all bulb styles.

Bulb	Bulb Size	Α	S	S	
Code	B		MAX.	MIN.	
B01	3	12	15	4	
	[76]	[305]	[381]	[102]	
B17	3	18	21	4	
	[76]	[457]	[533]	[102]	
B18	3	24	27	4	
	[76]	[610]	[686]	[102]	



Style B01, B17 & B18

The bendable extensions with union connections. B01 [12" bendable extension] is the standard Duratemp bulb style and is suitable for a variety of insertion lengths and lagging requirements. B17 is a 18" bendable extension, B18 is a 24" bendable extension. The union connection on all three styles is pressure tight and can be freely moved the entire length of the bendable portion. After installation, the bendable extension may be formed to suit the application.

Armor Style A1

AISI 302 stainless steel spring armor is supplied as standard. Originally designed for U.S. Navy Hi Shock thermometers

Data Sheet



C-600H-45 Duratemp® Thermometer

DIMENSIONS

For reference only, consult Ashcroft for specific dimensional drawings

Dial Size Inches	A	AA	В	С	СС	D	E	J	L	LL	М	S	V
41/2	5.81 [148]	6 [154]	2.31 [59]	5.06 [129]	#10-32	1.06 [25]	5.38 [137]	0.56 [14]	0.28 [5.5]	0.06-0.25 [2]-[13]	5.44 [148]	1.44 [37]	2.63 [67]

